WORKFORCE PROFILE INFORMATION – MARCH 2022

The data below reflects the organisation as a snap shot in time in March (please note this data does move on daily basis which reflects the movement of staff during the course of business as usual).

Staffing Levels

The council headcount and FTE are shown below (in the below table), currently the organisation has a 25% vacancy factor.

Employees headcount	1005 (918.46 FTE)
Vacancies	254 (255 FTE)

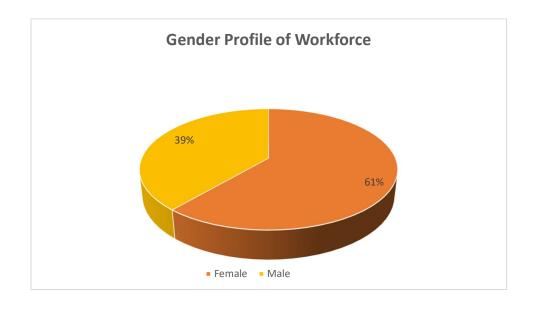
Agency Numbers

Below is a summary of active agency workers either covering vacant posts or undertaking project work who are active as at March 17th 2022.

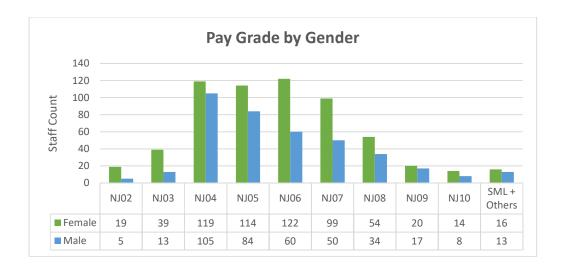
Agency Workers (Inside IR35)	202
Agency Workers (Outside IR35)	49

Gender Profile of the workforce

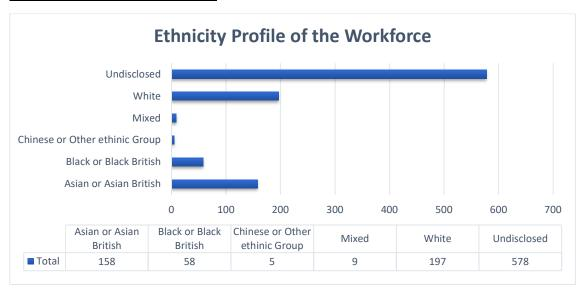
Gender	Total
Females	616
Males	389
Grand Total	1005



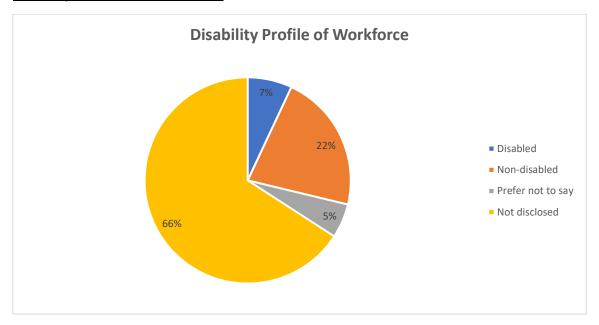
Pay Grade by Gender Profile



Ethnicity Profile of the workforce

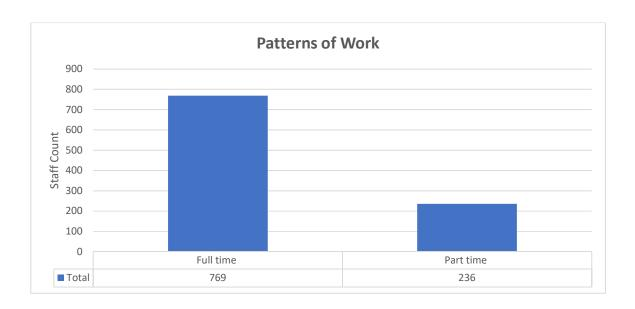


Disability Profile of the workforce

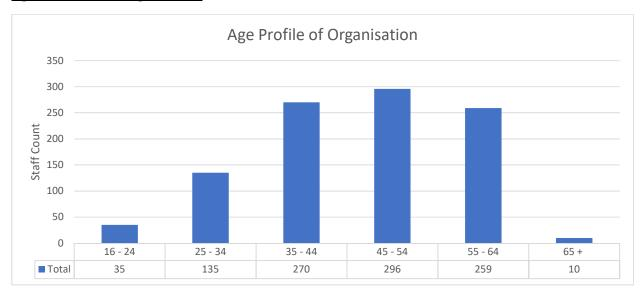


Patterns of work

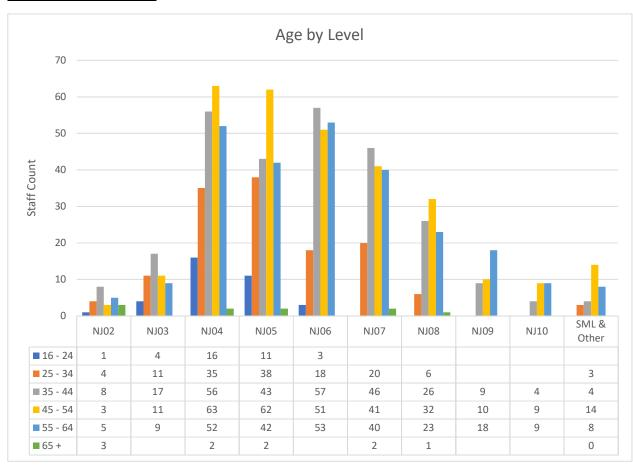
Working Pattern	Total
Full time	769 (77%)
Part time	236 (23%)
Grand Total	1005

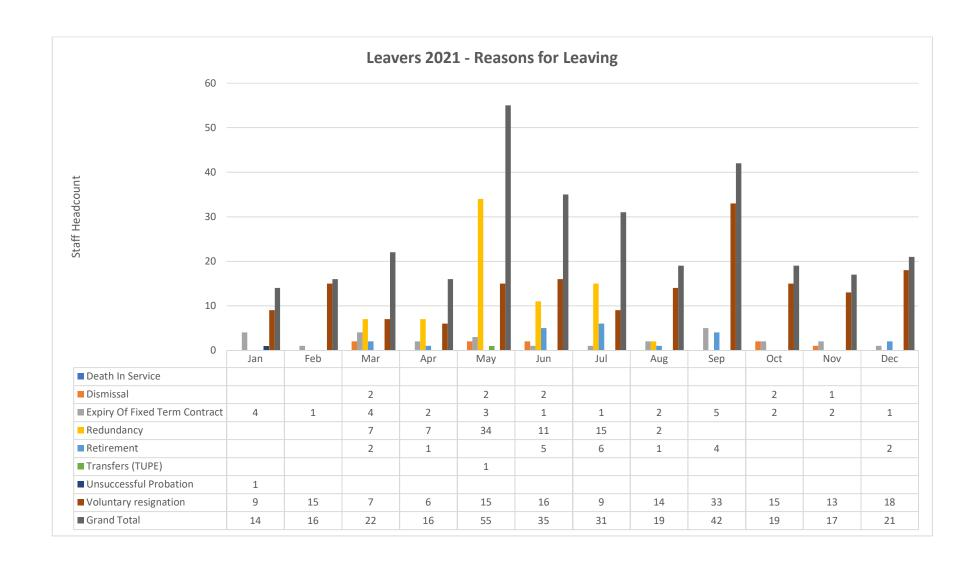


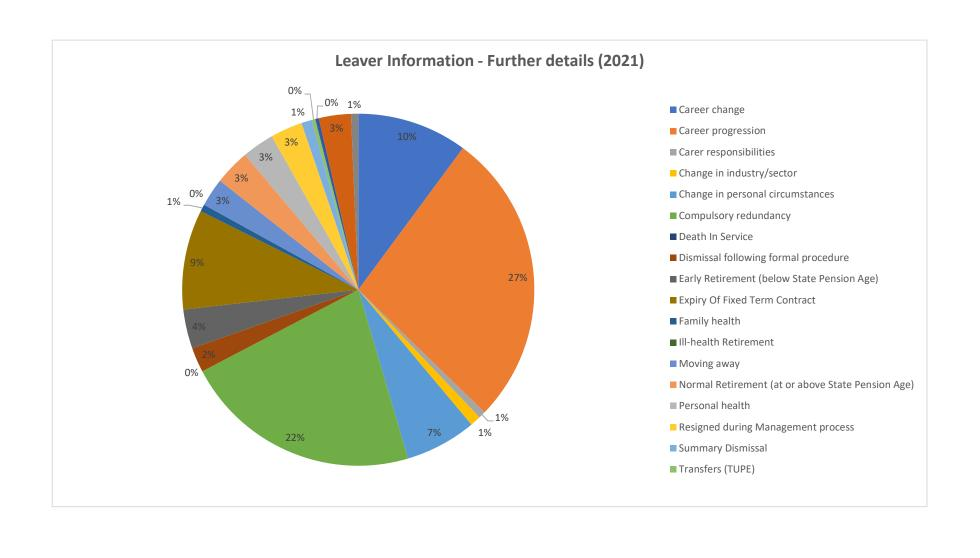
Age Profile of the organisation



Age by Pay Level Profile







Leavers

The table below shows a snapshot of leavers between January 2022 to March 2022 and the reasons for leaving with a further details of the reason

No of Leavers	Reasons for leaving	Further details of reason
64	Voluntary resignations	Career progression (31)
		Change in career (15)
		Change in personal circumstances (7)
		Carer responsibilities (2)
		Moving away (4)
		Family / Health (1)
		Personal health (2)
		Resigned due to management process
		(2)
5	Dismissed	Dismissal following formal procedures
7	Retirement	4 x Normal age retirement,
		2 X ill-health
		1 x Early retirement
5	Fixed Term Contract ended	Expiry of FTC
78	Total	

Apprenticeship Programmes

The table below shows information in relation to the Apprenticeship programme.

Current Apprentices on Programme	TOTAL 22 in Flight	
	as@ 17/3/2022	
People Adults	11	
Place & Community	6	
People Children	5	
Corporate Operations	0	

No. of Completed Programmes	TOTAL 16 as @ 17/3/2022	Completed 2019-2020	Completed 2020-2021	Completed 2021-2022
People Adults		3	4	3
Place & Community		0	0	0
People Children		0	5	0
Corporate Operations		0	0	1

MANDATORY TRAINING

This is a breakdown on Mandatory training information as at March 2022.

	MANDATORY MODULES	COMPLETED % AT 6/12/2021	COMPLETED % AT 18/3/2022
	Overall %	77.8	82.26
1	Information Security including GDPR	77.2	81
2	Whistleblowing with Confidence	78.2	84.1
3	Introduction to Health & Safety	77.9	82.6
4	Display Screen Equipment	76.6	79.6
5	Equality in the Workplace	77.7	83.2
6	Prevent	79.4	82
7	Modern Slavery & Exploitation	76.6	82.5
8	Joint Safeguarding Awareness	79.1	83.1